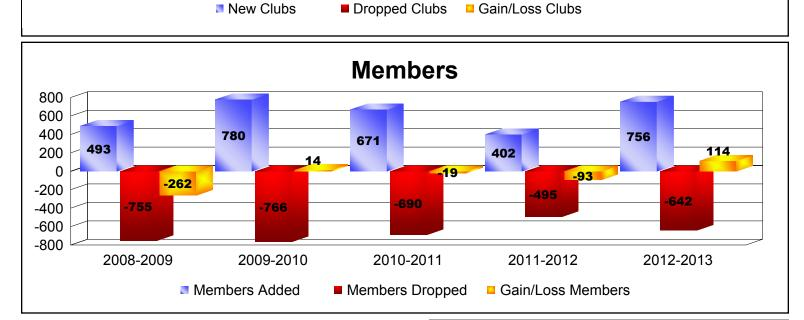
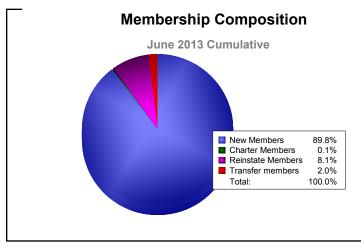
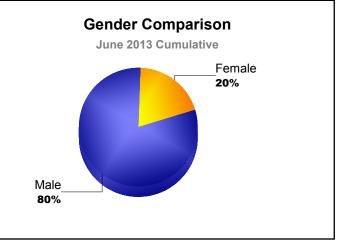
District 300C1

Year	New Clubs	Dropped Clubs	Gain/ Loss Clubs	New Members	Charter Members	Reinstate Members	Transfer Members	Total Member Added	Total Members Dropped	Gain/ Loss Members
2008-2009	1	-3	-2	383	52	39	19	493	-755	-262
2009-2010	0	-3	-3	696	0	67	17	780	-766	14
2010-2011	1	-2	-1	593	30	42	6	671	-690	-19
2011-2012	0	0	0	343	0	51	8	402	-495	-93
2012-2013	0	0	0	679	1	61	15	756	-642	114
Average	0	-2	-1	539	17	52	13	620	-670	-49
0.0			0		1		0 0	0 0	0 0	
0.5 0 -0.5 -1 -1.5 -2 -2.5	-3	-2	0	-3	-2		0_0	00	00	
-3 2008-2009			2009-2010		2010-2011		2011-2012		2012-2013	







MBR0065